

I had the chance of participating in the ERUS 2016 Meeting as an invited speaker and ERUS Board Member that was held on 14-16. September. 2016 in Milan, Italy.

This meeting was a great success having many live robotic urological cases performed by the worldwide known experts that we watched with great interest. In addition, there were many sessions held on robotic urology with interactive discussion with the audience. ESU Courses on robotic urology were organized.

One day before the ERUS Meeting, Junior/YAU-ERUS was organized with a very attractive program. I used to be a member of the Junior/YAU-ERUS Board until last year and starting from 2016 I have been elected as ERUS Board member. I am of course still giving my full support for the Junior/YAU-ERUS group and meetings. This year, for the first time a live case was performed by one of our colleagues. Dr. N. Doumerc from France performed a wonderful case of NVB sparing RARP. I was one of the moderators of this excellent live surgery and had the chance of asking questions to Dr. Doumerc's during he performed the live case and his answers were very informative. I would like to congratulate him again for this excellent robotic surgery (Pictures 1-3).





Picture 1.

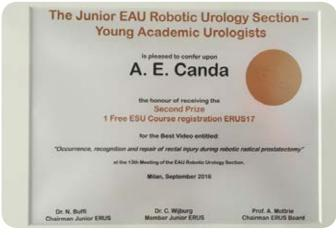
Picture 2.



Picture 3. September 2016 During the Junior/YAU-ERUS, I received the 2nd best prize on robotic urology video entitled "Occurrence, recognition and repair of rectal injury during robotic radical prostatectomy" (Picture 4,5).



Picture 4.

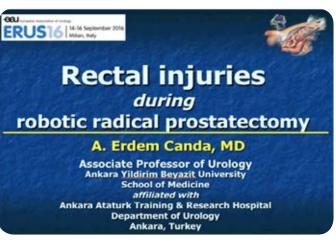


Picture 5.

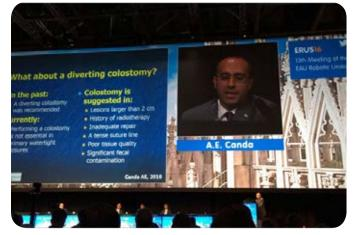
I gave the talk on "Rectal injuries during robotic radical prostatectomy" during the "Learn from the experts sessions". During my talk, I initially presented the literature overview on this subject and thereafter presented two edited videos demonstrating how to repair rectal injuries robotically. This sessions was moderated by Dr. Vipul Patel (USA) and Dr. Mani Menon (USA) who are worldwide known experts in this field (Pictures 6-12).



Picture 6.



Picture 7.



Picture 8.



Picture 9.



Picture 10.



Picture 11.




Picture 12.


We had many posters and videos during the Junior/YAU-ERUS and ERUS meeting (Pictures 13-19).




Picture 13.




Picture 14.




Picture 15.



Picture 16.



Picture 17.



Picture 18.



Picture 19.

I also had the chance of meeting international friends & colleagues (Pictures 20-22).



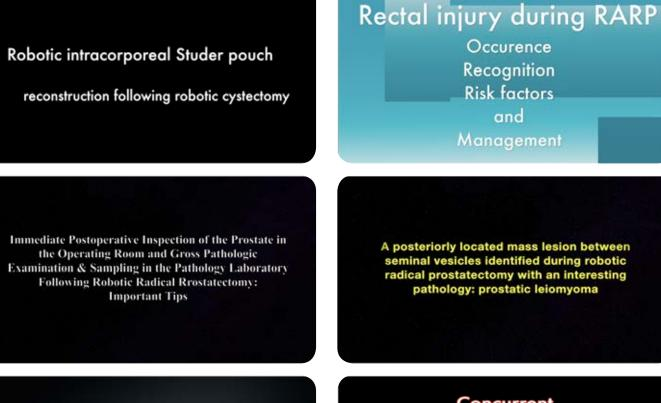
Picture 20.



Picture 21.



Picture 22.



ROBOTIC ASSISTED SACROCOLPOPEXY IN THE SURGICAL MANAGEMENT OF PELVIC ORGAN PROLAPSE Concurrent Robotic Trans-abdominal pre-peritoneal (TAPP) Inguinal herniorraphy

during Robotic radical prostatectomy